

The Blue Badge Scheme in Scotland

Rights and responsibilities of a Blue Badge holder



Please read this lea et carefull



When you receive your badge you should record the following useful information here so it is always to hand. These details will help you if your badge is lost or stolen or if you need to renew your badge:

Badge serial number	
Issued by (name of your local authority)	
Issuing office address	
Issuing office telephone number	
Badge expiry date	




1. The Blue Badge scheme

ž ‡ • † •

2. Your responsibilities as a Blue Badge holder

It is a criminal offence to misuse the badge. Making sure that the scheme is not abused will benefit genuine badge holders by ensuring spaces are available for those who need them most.




3. Who can use the badge?

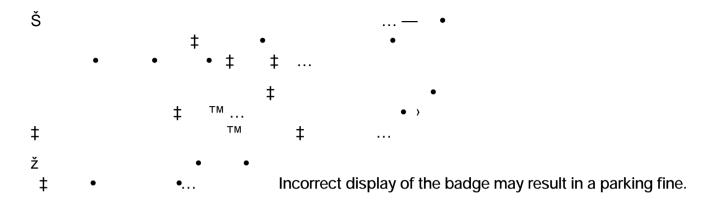
• TM •... — • •

5. Ho to displa the badge

```
 \begin{picture}(20,0) \put(0,0){\line(0,0){120}} \put(0,0){\line(0,0){12
```

The side showing the photograph should not be visible through the windscreen.






6. Po er to inspect a badge


' [™] [†] ‡ • † ‡

7. Rene ing a badge

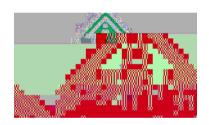


Do not use the badge if it has expired or you may be fined.

8. If, ou lose, our badge




10. Dri, ers ho hold a Blue Badge



^ — †"

If you do not drive yourself, it is important that you share this information with anyone who will be carrying you as a passenger.

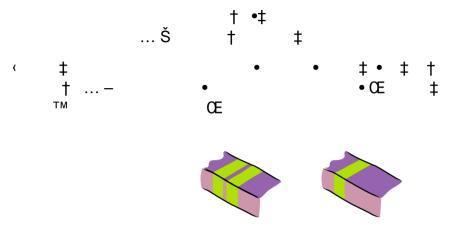
11. Where, ou can park




Always try to park in bays instead of parking on yellow lines.

12. Parking restrictions

13. Places here, ou cannot park





```
‡•
             Œ
(
               Œ
(
              ... Š • †
ž
    ‡•‡
        Œ
‡
                         Œ
           † ...
Œ
( ‡
                  ¤
 † ¥Œ
                 ‡Œ
      • ‡
RBAN
```

14. Safe and responsible parking

not




Remember – the badge belongs to you, not to the vehicle you are travelling in. You will therefore only be issued with one badge. As long as the journey is being made for you, and you are in the car with your badge, you can travel in any car.

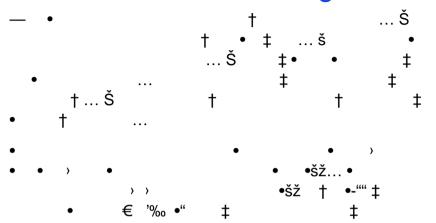
~

16. Who can get an organisational badge?

Please read the rest of this leaflet for information on what parking concessions you are entitled to and how to use the badge.

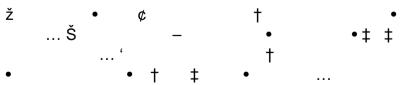


19. Other bene ts for badge holders




www.direct.gov.uk/en/DisabledPeople/MotoringAndTransport/Yourvehicleandlicence/DG_10028003


20. Residential disabled parking ba s



21. Tra, elling in central London




22. Central London Congestion Charge





www.tfl.gov.uk/assets/downloads/blue-badge-holders-guide.pdf

23. Toll e emptions



www.direct.gov.uk/en/DisabledPeople/MotoringAndTransport/Bluebadgescheme/DG_181209

24. Using the Blue Badge abroad

The Blue Badge is recognised throughout the European Union.

† •œ ...

•œ

25. Contacts

___ ТМ

•..

Local Authority

ž

Ž

ž

Switchboard Number

Local Authority

Switchboard Number

-€,€ *f*,€ ,*f*-

01294 476 000

Local Authority

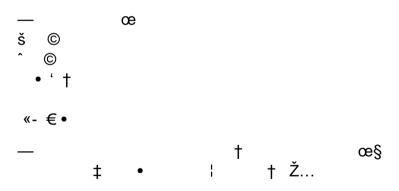
Switchboard Number

0300 100 1800

For enquiries in respect of Northern Ireland, please contact:

```
, †
• , †
• , •
```

For enquiries in respect of Wales, please contact:



```
‡
www.bluebadgescotland.org
```

